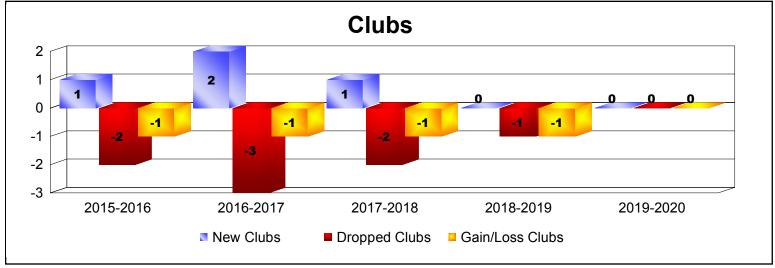
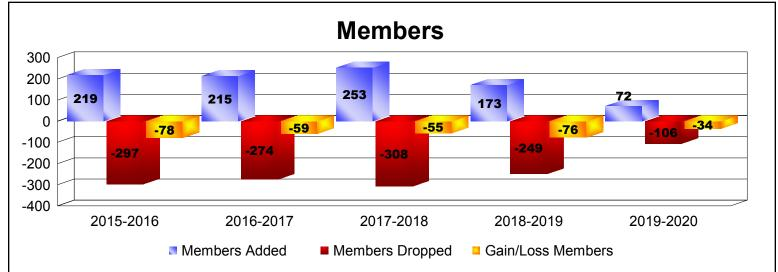
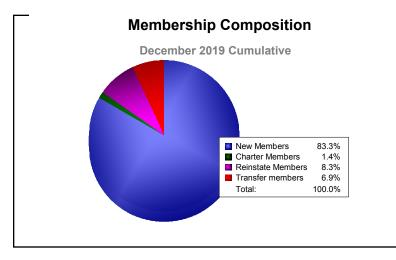
District C 2

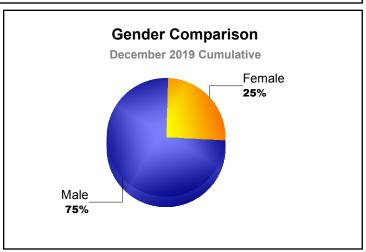
As of December 2019 Cumulative

Year	New Clubs	Dropped Clubs	Gain/ Loss Clubs	New Members	Charter Members	Reinstate Members	Transfer Members	Total Member Added	Total Members Dropped	Gain/ Loss Members
2015-2016	1	-2	-1	174	18	5	22	219	-297	-78
2016-2017	2	-3	-1	150	48	5	12	215	-274	-59
2017-2018	1	-2	-1	194	36	6	17	253	-308	-55
2018-2019	0	-1	-1	143	6	11	13	173	-249	-76
2019-2020	0	0	0	60	1	6	5	72	-106	-34
Average	1	-2	-1	144	22	7	14	186	-247	-60









MBR0065 Page 1 of 1 1/6/2020 4:34:31AM